REMINGTON PARK

THOROUGHBRED RACE MEETING

AUGUST 21, 2008 THROUGH DECEMBER 14, 2008



Oklahoma State Auditor & Inspector OKLAHOMA HORSE RACING COMMISSION STATISTICAL REPORT OF OPERATIONS REMINGTON PARK – THOROUGHBRED RACE MEETING AUGUST 21, 2008 THROUGH DECEMBER 14, 2008

This publication is printed and issued by the State Auditor and Inspector as authorized by 74 O.S. 2001, § 212 and 74 O.S. 2001, § 3105(B). Thirty-five copies have been prepared and distributed at a cost of \$69.00. Copies have been deposited with the Publications Clearinghouse of the Oklahoma Department of Libraries.

STATE AUDITOR AND INSPECTOR



MICHELLE R. DAY, ESQ. Chief Deputy

State Auditor

2300 N. Lincoln Boulevard State Capitol, Room 100 Oklahoma City, OK 73105-4801 Phone (405) 521-3495 Fax (405) 521-3426 www.sai.ok.gov

February 11, 2009

TO THE MEMBERS OF THE OKLAHOMA HORSE RACING COMMISSION

Transmitted herewith is the Statistical Report of Operations for Remington Park – Thoroughbred Race Meeting August 21, 2008 through December 14, 2008, which is the result of our monitoring and data accumulation.

We wish to take this opportunity to express our appreciation for the assistance and cooperation extended to our office during this time.

The Office of the State Auditor and Inspector is committed to serve the public interest by providing independent oversight and to issue reports that serve as a management tool to the state to ensure a government which is accountable to the people of the State of Oklahoma.

Sincerely,

STEVE BURRAGE, CPA **STATE AUDITOR & INSPECTOR**

OKLAHOMA HORSE RACING COMMISSION STATISTICAL REPORT OF OPERATIONS REMINGTON PARK – THOROUGHBRED RACE MEETING AUGUST 21, 2008 THROUGH DECEMBER 14, 2008

TABLE OF CONTENTS

STATE AUDITOR AND INSPECTOR LETTER ii
INTRODUCTORY COMMENTSiii
DISTRIBUTION SUMMARY OF NET WAGERED
DISTRIBUTION SUMMARY OF NET WAGERED - LIVE DAYS
DISTRIBUTION SUMMARY OF NET WAGERED - SIMULCAST DAYS
DISTRIBUTION SUMMARY OF NET WAGERED - GUEST FACILITIES
NET WAGERED BY POOL
NET WAGERED BY BREED
NUMBER OF RACES BY BREED
OTHER STATISTICAL INFORMATION
PRIOR YEAR COMPARISON OF DISTRIBUTION SUMMARY OF NET WAGERED
PRIOR YEAR COMPARISON OF NET WAGERED BY POOL
PRIOR YEAR COMPARISON OF NET WAGERED BY BREED
PRIOR YEAR COMPARISON OF NUMBER OF RACES BY BREED
PRIOR YEAR COMPARISON OF OTHER STATISTICAL INFORMATION
ENDNOTES
APPENDIX

STATE AUDITOR AND INSPECTOR



MICHELLE R. DAY, ESO. Chief Deputy

State Auditor

2300 N. Lincoln Boulevard State Capitol, Room 100 Oklahoma City, OK 73105-4801 Phone (405) 521-3495 Fax (405) 521-3426 www.sai.ok.gov

TO THE MEMBERS OF THE OKLAHOMA HORSE RACING COMMISSION

We compiled the information presented in this report from the statistical data obtained from the American Tote Company located at Remington Park for the Thoroughbred Race Meeting for August 21, 2008 through December 14, 2008.

We were not engaged to perform an audit in accordance with generally accepted auditing standards, the objective of which would be the expression of an opinion on specified elements or accounts. Accordingly, we do not express such an opinion. This report relates only to the procedures specified above and does not extend to any financial statements of the racetracks taken as a whole.

In planning and performing these procedures, we considered the internal control structure of the pari-mutuel departments; however, our procedures were substantially less in scope than the procedures we would have applied if we had been engaged to express an opinion on the internal control. Accordingly, we do not express an opinion on their internal control structure.

Sincerely,

STEVE BURRAGE, CPA **STATE AUDITOR & INSPECTOR**

January 21, 2009

INTRODUCTORY COMMENTS

Statistical data and information contained herein are for presentation purposes only. Summations may differ due to rounding.

Statistical data compiled for this report is presented as a summary of wagers (handle), distribution of fees, commissions, and purses for each race meeting by association or fair. This compilation of statistical data does not purport to replace any association or independent auditor's end-of-meet conclusions.

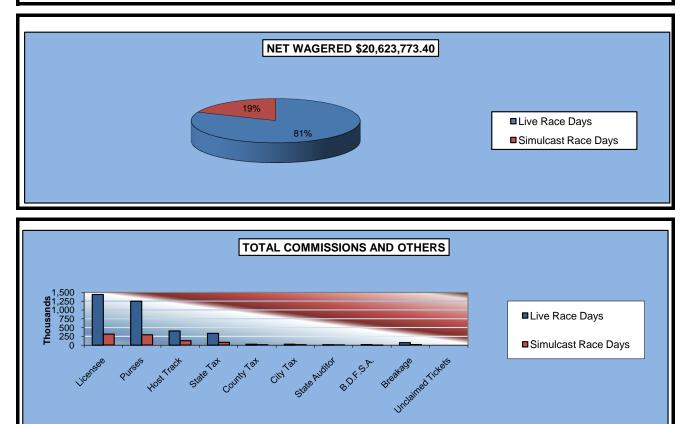
Data contained in this report was compiled from the American Tote Company located at Remington Park.

Reference notes behind titles (See Note) indicate clarifying data in the Endnotes of this report.

A glossary of report terms, titles, and headings can be found in the Appendix.

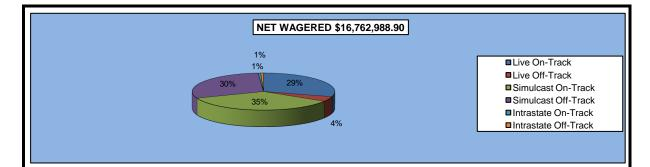
OKLAHOMA HORSE RACING COMMISSION STATISTICAL REPORT OF OPERATIONS REMINGTON PARK - THOROUGHBRED RACE MEETING DISTRIBUTION SUMMARY OF NET WAGERED AUGUST 21, 2008 THROUGH DECEMBER 14, 2008

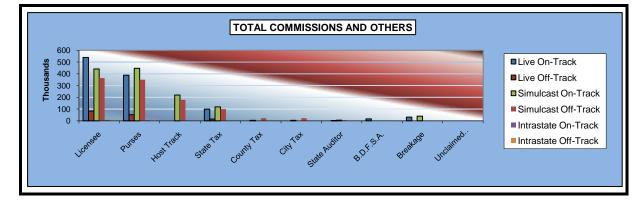
	Live Days	Simulcast Days	Total	Guest Facilities (See Note 1)	Grand Total
NET WAGERED	\$16,762,988.90	\$3,860,784.50	\$20,623,773.40	\$34,495,724.50	\$55,119,497.90
COMMISSIONS:					
Licensee	1,442,175.64	312,494.69	1,754,670.33	569,858.45	2,324,528.78
Purses	1,248,896.52	290,207.70	1,539,104.22	411,444.59	1,950,548.81
Host Track	405,762.99	124,629.65	530,392.64	0.00	530,392.64
State Tax	335,259.73	77,215.72	412,475.45	102,301.33	514,776.78
County Tax (See Note 4)	26,132.61	9,287.94	35,420.54	0.00	35,420.54
City Tax (See Note 4)	26,132.61	9,287.94	35,420.54	0.00	35,420.54
State Auditor	11,719.32	3,836.47	15,555.79	0.00	15,555.79
Breeding Development Fund					
Special Account (B.D.F.S.A.)	16,095.99	76.95	16,172.94	17,286.27	33,459.21
OTHERS:					
Breakage	71,600.39	14,958.79	86,559.18	0.00	86,559.18
Unclaimed Tickets (See Note 3)	0.00	0.00	0.00	0.00	0.00
TOTAL COMMISSIONS AND OTHERS:	\$3,583,775.79	\$841,995.84	\$4,425,771.63	\$1,100,890.64	\$5,526,662.27
AND OTHERS.	φ 3,563,775.79	ф0 4 1,990.04	φ4,420,771.05	φ1,100,690.04	φ0,020,002.2 <i>1</i>
NET PAID TO THE PUBLIC	\$13,179,213.11	\$3,018,788.66	\$16,198,001.77		



OKLAHOMA HORSE RACING COMMISSION STATISTICAL REPORT OF OPERATIONS REMINGTON PARK - THOROUGHBRED RACE MEETING DISTRIBUTION SUMMARY OF NET WAGERED-LIVE DAYS AUGUST 21, 2008 THROUGH DECEMBER 14, 2008

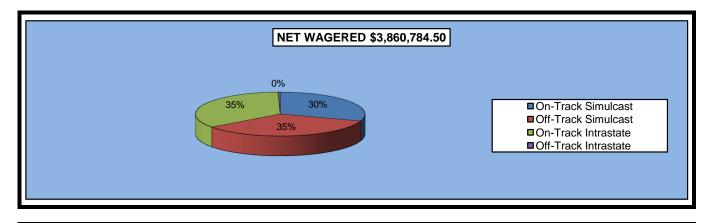
			Live Da	iys			
	Live)	Simu	lcast	Intra	state	Grand
	On-Track	OTW	On-Track	OTW	On-Track	OTW	Total
NET WAGERED	\$4,946,564.10	\$725,809.20	\$5,912,070.80	\$4,974,017.10	\$97,107.80	\$107,419.90	\$16,762,988.90
COMMISSIONS:							
Licensee	538,363.51	83,102.31	440,275.89	362,688.65	8,873.42	8,871.86	1,442,175.64
Purses	387,823.62	50,818.50	446,188.46	349,751.44	6,715.67	7,598.83	1,248,896.52
Host Track	0.00	0.00	218,684.52	178,897.36	3,884.31	4,296.80	405,762.99
State Tax	98,931.28	14,516.18	118,241.38	99,480.33	1,942.16	2,148.40	335,259.73
County Tax	0.00	3,266.14	0.00	22,383.08	0.00	483.39	26,132.61
City Tax	0.00	3,266.14	0.00	22,383.08	0.00	483.39	26,132.61
State Auditor	0.00	725.81	5,912.07	4,974.02	0.00	107.42	11,719.32
Breeding Development Fund							
Special Account (B.D.F.S.A.)	15,774.23	0.00	0.00	0.00	321.76	0.00	16,095.99
OTHERS:							
Breakage	30,774.38	0.00	39,982.98	0.00	843.03	0.00	71,600.39
Unclaimed Tickets	0.00	0.00	0.00	0.00	0.00	0.00	0.00
TOTAL COMMISSIONS AND OTHERS:	\$1,071,667.02	\$155 605 09	\$1,269,285.30	\$1,040,557.95	\$22,580.35	\$23,990.09	\$3,583,775.79
AND OTHERS.	φ1,071,007.02	φ100,090.00	φ1,209,200.30	φ1,040,007.90	φ22,000.00	φ23,990.09	φ 3,303,775.79
NET PAID TO THE PUBLIC	\$3,874,897.08	\$570,114.12	\$4,642,785.50	\$3,933,459.15	\$74,527.45	\$83,429.81	\$13,179,213.11

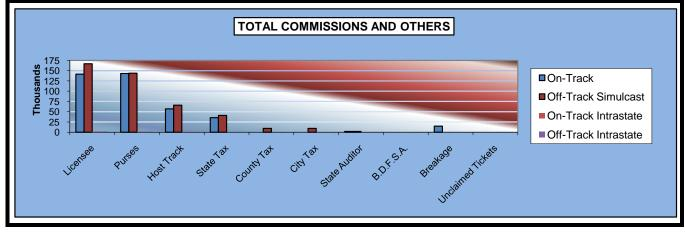




OKLAHOMA HORSE RACING COMMISSION STATISTICAL REPORT OF OPERATIONS REMINGTON PARK - THOROUGHBRED RACE MEETING DISTRIBUTION SUMMARY OF NET WAGERED-SIMULCAST DAYS AUGUST 21, 2008 THROUGH DECEMBER 14, 2008

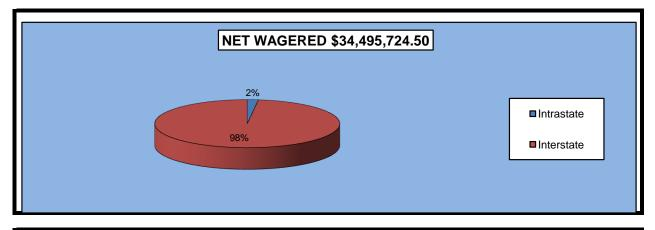
		Simulcas	t Days		
	Simulca		Intrasta	te	Grand
	On-Track	OTW	On-Track	OTW	Total
NET WAGERED	\$1,772,483.70	\$2,039,258.20	\$24,315.00	\$24,727.60	\$3,860,784.50
COMMISSIONS:					
Licensee	141,333.14	166,889.71	2,215.63	2,056.21	312,494.69
Purses	143,105.98	143,670.73	1,666.51	1,764.48	290,207.70
Host Track	56,889.81	65,778.14	972.60	989.10	124,629.65
State Tax	35,449.67	40,785.20	486.30	494.55	77,215.72
County Tax	0.00	9,176.66	0.00	111.27	9,287.94
City Tax	0.00	9,176.66	0.00	111.27	9,287.94
State Auditor	1,772.48	2,039.26	0.00	24.73	3,836.47
Breeding Development Fund					
Special Account (B.D.F.S.A.)	0.00	0.00	76.95	0.00	76.95
OTHERS:					
Breakage	14,797.30	0.00	161.49	0.00	14,958.79
Unclaimed Tickets	0.00	0.00	0.00	0.00	0.00
TOTAL COMMISSIONS AND OTHERS:	\$393,348.38	\$437,516.36	\$5,579.48	\$5,551.62	\$841,995.84
NET PAID TO THE PUBLIC	\$1,379,135.32	\$1,601,741.84	\$18,735.52	\$19,175.98	\$3,018,788.66

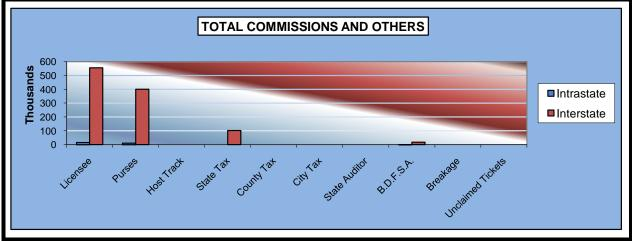




OKLAHOMA HORSE RACING COMMISSION STATISTICAL REPORT OF OPERATIONS REMINGTON PARK - THOROUGHBRED RACE MEETING DISTRIBUTION SUMMARY OF NET WAGERED-GUEST FACILITIES AUGUST 21, 2008 THROUGH DECEMBER 14, 2008

	Guest Fa (See N		Grand
	Intrastate	Interstate	Total
NET WAGERED	\$669,408.90	\$33,826,315.60	\$34,495,724.50
COMMISSIONS:			
Licensee	15,252.83	554,605.62	569,858.45
Purses	11,055.55	400,389.04	411,444.59
Host Track	0.00	0.00	0.00
State Tax	0.00	102,301.33	102,301.33
County Tax	0.00	0.00	0.00
City Tax	0.00	0.00	0.00
State Auditor	0.00	0.00	0.00
Breeding Development Fund			
Special Account (B.D.F.S.A.)	467.98	16,818.29	17,286.27
OTHERS:			
Breakage	0.00	0.00	0.00
Unclaimed Tickets	0.00	0.00	0.00
TOTAL COMMISSIONS			
AND OTHERS:	\$26,776.36	\$1,074,114.28	\$1,100,890.64

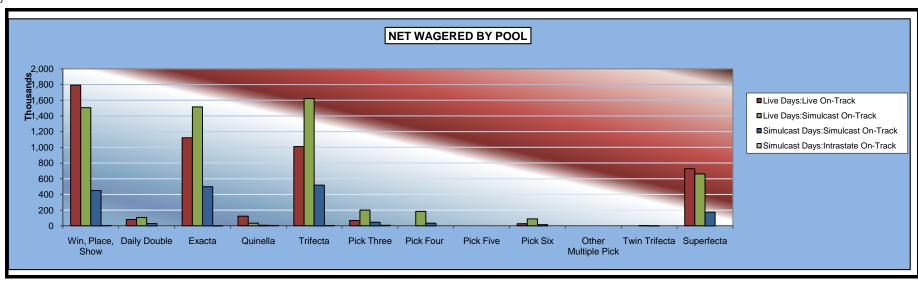




OKLAHOMA HORSE RACING COMMISSION STATISTICAL REPORT OF OPERATIONS REMINGTON PARK - THOROUGHBRED RACE MEETING NET WAGERED BY POOL AUGUST 21, 2008 THROUGH DECEMBER 14, 2008

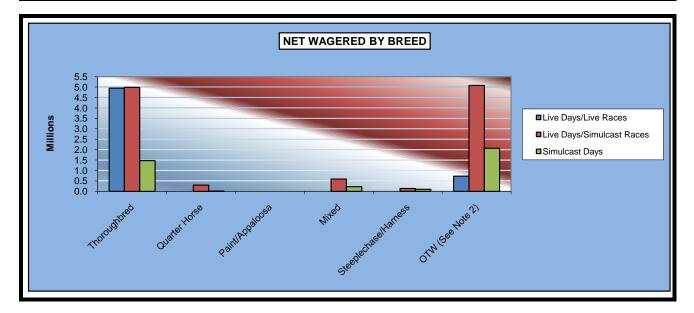
			Live	Days				Simulca	st Days				
	Live R	aces	Simulcas	t Races	Intras	tate	Simulcas	st Races	Intras	tate	Tot	al	Grand
	On-Track	OTW	On-Track	OTW	On-Track	OTW	On-Track	OTW	On-Track	OTW	On-Track	OTW	Total
Win, Place, Show	\$1,791,717	\$200,479	\$1,504,849	\$1,207,516	\$19,255	\$23,491	\$449,601	\$463,009	\$5,679	\$4,628	\$3,771,101	\$1,899,123	\$5,670,224
Daily Double	80,171	13,227	105,365	94,925	803	1,034	29,489	37,538	261	176	216,089	146,900	362,989
Exacta	1,121,729	196,081	1,515,079	1,242,113	18,528	16,415	497,544	527,785	4,124	4,218	3,157,004	1,986,612	5,143,616
Quinella	122,181	14,115	33,589	22,466	10,616	13,064	6,419	7,117	2,228	3,264	175,033	60,026	235,059
Trifecta	1,008,901	157,484	1,620,167	1,324,283	25,576	26,785	519,574	602,948	5,980	6,843	3,180,198	2,118,343	5,298,541
Pick Three	66,800	16,463	200,421	218,459	0	0	45,112	92,563	0	0	312,333	327,485	639,818
Pick Four	0	0	182,962	250,067	0	26,631	34,552	81,051	0	5,599	217,514	363,347	580,861
Pick Five	0	0	0	0	0	0	0	0	0	0	0	0	0
Pick Six	27,468	6,747	87,075	107,374	0	0	14,506	50,034	0	0	129,049	164,155	293,204
Other Multiple Pick	0	0	0	0	0	0	0	0	0	0	0	0	0
Twin Trifecta	0	0	2,884	2,975	0	0	818	247	0	0	3,702	3,222	6,924
Superfecta	727,597	121,213	659,680	503,839	22,330	0	174,869	176,967	6,043	0	1,590,519	802,019	2,392,538
	\$4 946 564	\$725 809	\$5 912 071	\$4 974 017	\$97 108	\$107.420	\$1 772 <i>/</i> 8/	\$2,039,258	\$2/ 315	\$21 728	\$12 752 5 <i>1</i> 1	\$7 871 232	\$20,623,773
NET WAGERED	\$4,946,564	\$725,809	\$5,912,071	\$4,974,017	\$97,108	\$107,420	\$1,772,484	\$2,03	9,258	9,258 \$24,315	9,258 \$24,315 \$24,728	9,258 \$24,315 \$24,728 \$12,752,541	9,258 \$24,315 \$24,728 \$12,752,541 \$7,871,232





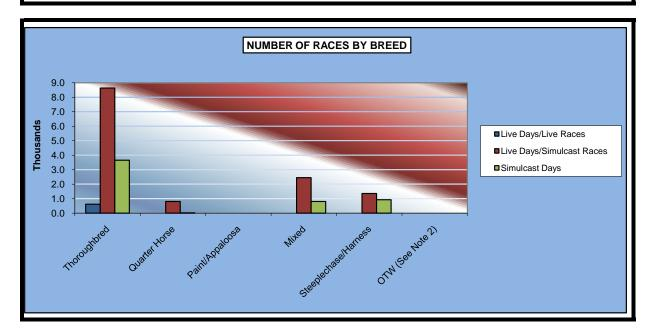
OKLAHOMA HORSE RACING COMMISSION STATISTICAL REPORT OF OPERATIONS REMINGTON PARK - THOROUGHBRED RACE MEETING NET WAGERED BY BREED AUGUST 21, 2008 THROUGH DECEMBER 14, 2008

	Live D	avs		Total	Total	
	Live Races	Simulcast Races	Simulcast Days	Live Races	Simulcast Races	Grand Total
Thoroughbred	\$4,946,564	\$4,982,640	\$1,469,145	\$4,946,564	\$6,451,785	\$11,398,349
Quarter Horse	0	301,449	6,085	0	307,533	307,533
Paint/Appaloosa	0	0	0	0	0	0
Mixed	0	589,737	220,692	0	810,428	810,428
Steeplechase/Harness	0	135,353	100,878	0	236,231	236,231
OTW (See Note 2)	725,809	5,081,437	2,063,986	725,809	7,145,423	7,871,232
NET WAGERED	\$5,672,373	\$11,090,616	\$3,860,785	\$5,672,373	\$14,951,400	\$20,623,773



OKLAHOMA HORSE RACING COMMISSION STATISTICAL REPORT OF OPERATIONS REMINGTON PARK - THOROUGHBRED RACE MEETING NUMBER OF RACES BY BREED AUGUST 21, 2008 THROUGH DECEMBER 14, 2008

		e Days	Cimulaaat	Total	Total	One we de
	Live Races	Simulcast Races	Simulcast Days	Live Races	Simulcast Races	Grand Total
Thoroughbred	617	8,636	3,657	617	12,293	12,910
Quarter Horse	0	801	27	0	828	828
Paint/Appaloosa	0	0	0	0	0	0
Mixed	0	2,449	805	0	3,254	3,254
Steeplechase/Harness	0	1,359	926	0	2,285	2,285
OTW (See Note 2)	0	0	0	0	0	0
NET WAGERED	617	13,245	5,415	617	18,660	19,277

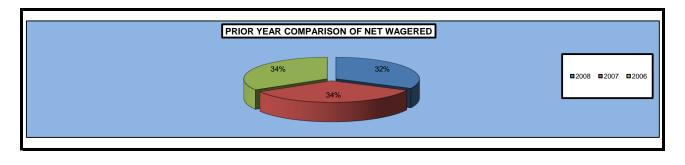


OKLAHOMA HORSE RACING COMMISSION STATISTICAL REPORT OF OPERATIONS REMINGTON PARK - THOROUGHBRED RACE MEETING OTHER STATISTICAL INFORMATION AUGUST 21, 2008 THROUGH DECEMBER 14, 2008

	Live Days (See Note 5)	Simulcast Days (See Note 5)	Race Meeting Totals/Averages
Net Wagered	\$16,762,988.90	\$3,860,784.50	\$20,623,773.40
Attendance	432,342	162,330	594,672
Average Daily Attendance	6,453	3,313	5,126
Number of Race Days	67	49	116
Average Daily Handle	250,193.86	78,791.52	177,791.15
Average Daily Wagered Per Capita	\$38.77	\$23.78	\$34.68
LIVE RACES Average Wagered Per Race:			
Thoroughbred	\$8,017.12	\$0.00	\$8,017.12
Quarter Horse	0.00	0.00	0.00
Paint/Appaloosa	0.00	0.00	0.00
Mixed	0.00	0.00	0.00
Steeplechase/Harness	0.00	0.00	0.00
OTW	\$1,176.35	\$0.00	\$1,176.35
Average Races Per Day			
Thoroughbred	9.21	0.00	9.21
Quarter Horse	0.00	0.00	0.00
Paint/Appaloosa	0.00	0.00	0.00
Mixed	0.00	0.00	0.00
Steeplechase/Harness OTW	0.00 9.21	0.00 0.00	0.00 9.21
SIMULCAST RACES			
Average Wagered Per Race:			
Thoroughbred	\$576.96	\$401.74	\$524.83
Quarter Horse	376.34	225.35	371.42
Paint/Appaloosa Mixed	0.00 240.81	0.00 274.15	0.00 249.06
Steeplechase/Harness	99.60	108.94	103.38
OTW	\$383.65	\$381.16	\$382.93
Average Races Per Day			
Thoroughbred	128.90	74.63	105.97
Quarter Horse	11.96	0.55	7.14
Paint/Appaloosa	0.00	0.00	0.00
Mixed	36.55	16.43	28.05
Steeplechase/Harness OTW	20.28 197.69	18.90 110.51	19.70 160.86
Federal Income Tax Withheld	\$73,300.00	\$1,306.00	\$74,606.00
State Income Tax Withheld	\$16,550.00	\$2,778.00	\$19,328.00

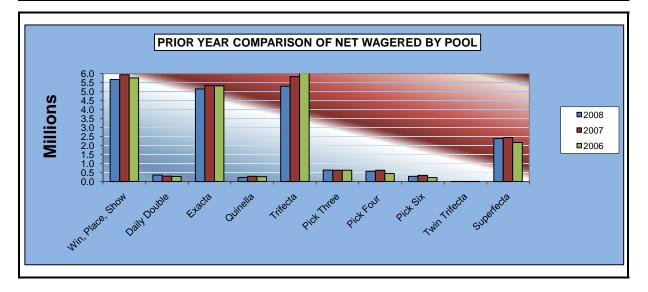
OKLAHOMA HORSE RACING COMMISSION STATISTICAL REPORT OF OPERATIONS REMINGTON PARK - THOROUGHBRED RACE MEETING PRIOR YEAR COMPARISON - DISTRIBUTION SUMMARY OF NET WAGERED AUGUST 21, 2008 THROUGH DECEMBER 14, 2008

				2007 to 2008		2006 to 2007	
	2008	2007	2006	Increase	%	increase	%
				(Decrease)	Change	(Decrease)	Change
NET WAGERED	\$20,623,773.40	\$21,750,994.40	\$21,378,872.50	(\$1,127,221.00)	-5.18%	\$372,121.90	1.74%
COMMISSIONS:							
Licensee	2,324,528.78	2,469,317.48	2.673.508.92	(144,788.70)	-5.86%	(204,191.44)	-7.64%
Purses	1,950,548.81	2,090,852.18	2,217,170.47	(140,303.37)	-6.71%	(126,318.29)	-5.70%
Host Track	530,392.64	546,821.44	519,884.34	(16,428.80)	-3.00%	26,937.10	5.18%
State Tax	514,776.78	547,702.85	578,218.54	(32,926.07)	-6.01%	(30,515.69)	-5.28%
County Tax (See Note 4)	35,420.54	36,686.12	34,952.27	(1,265.58)	-3.45%	1,733.85	0.00%
City Tax (See Note 4)	35,420.54	36,686.12	34,952.27	(1,265.58)	-3.45%	1,733.85	0.00%
State Auditor	15,555.79	16,225.49	15,946.51	(669.70)	-4.13%	278.98	1.75%
Breeding Development Fund							
Special Account	33,459.21	36,098.04	42,568.08	(2,638.83)	-7.31%	(6,470.04)	-15.20%
OTHERS:							
Breakage	86,559.18	87,607.85	96,036.43	(1,048.67)	-1.20%	(8,428.58)	-8.78%
Unclaimed Tickets	0.00	0.00	0.00	0.00	0.00%	0.00	0.00%
TOTAL COMMISSIONS AND							
OTHERS	\$5,526,662.27	\$5,867,997.57	\$6,213,237.83	(\$341,335.30)	-5.82%	(\$345,240.26)	-5.56%
TOTAL COMMISSIONS							
RECEIVED FROM GUEST							
FACILITIES	\$1,100,890.64	\$1,209,656.97	\$1,615,993.37	(\$108,766.33)	-8.99%	(\$406,336.40)	-25.14%
NET PAID TO THE PUBLIC	\$16,198,001.77	\$17,092,653.80	\$16,781,628.04	(\$894,652.03)	-5.23%	\$311,025.76	1.85%
NET FAID TO THE PUBLIC	φ10,190,001.77	\$17,092,003.8U	φ10,701,020.U4	(\$094,052.03)	-3.23%	¢311,023.76	1.03%



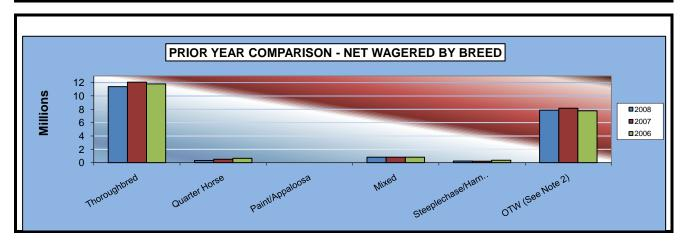
OKLAHOMA HORSE RACING COMMISSION STATISTICAL REPORT OF OPERATIONS REMINGTON PARK - THOROUGHBRED RACE MEETING PRIOR YEAR COMPARISON - NET WAGERED BY POOL AUGUST 21, 2008 THROUGH DECEMBER 14, 2008

	2008	2007	2006	2007 to 2008 Increase (Decrease)	% Change	2006 to 2007 increase (Decrease)	% Change
Win, Place, Show	\$5,670,224	\$5,936,058	\$5,758,631	(\$265,834)	-4.48%	\$177,427	3.08%
Daily Double	362,989	300,509	282,540	62,480	20.79%	17,969	6.36%
Exacta	5,143,616	5,337,274	5,313,374	(193,658)	-3.63%	23,900	0.45%
Quinella	235,059	289,383	269,518	(54,324)	-18.77%	19,865	7.37%
Trifecta	5,298,541	5,833,529	6,301,962	(534,988)	-9.17%	(468,433)	-7.43%
Pick Three	639,818	630,415	623,190	9,403	1.49%	7225	1.16%
Pick Four	580,861	626,607	443,723	(45,746)	-7.30%	182884	41.22%
Pick Five	0	0	0	0	0.00%	0	0.00%
Pick Six	293,204	349,914	218,933	(56,711)	-16.21%	130981	59.83%
Other Multiple Pick	0	0	0	0	0.00%	0	0.00%
Twin Trifecta	6,924	5,969	225	955	16.00%	5744	2552.80%
Superfecta	2,392,538	2,441,337	2,166,777	(48,799)	-2.00%	274560	12.67%
NET WAGERED	\$20,623,773	\$21,750,994	\$21,378,873	(\$1,127,221)	-5.18%	372122	1.74%



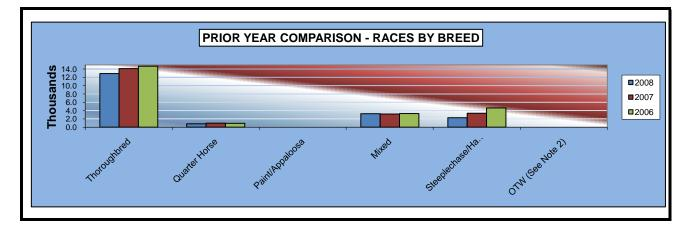
OKLAHOMA HORSE RACING COMMISSION STATISTICAL REPORT OF OPERATIONS REMINGTON PARK - THOROUGHBRED RACE MEETING PRIOR YEAR COMPARISON - NET WAGERED BY BREED AUGUST 21, 2008 THROUGH DECEMBER 14, 2008

	2008	2007	2006	2007 to 2008 Increase (Decrease)	% Change	2006 to 2007 increase (Decrease)	% Change
Thoroughbred	\$11,398,349	\$12,053,279	\$11,798,734	(654,930)	-5.43%	\$254,545	2.16%
Quarter Horse	307,533	505,971	648,578	(198,438)	-39.22%	(142,607)	-21.99%
Paint/Appaloosa	0	0	0	0	0.00%	0	0.00%
Mixed	810,428	823,561	805,238	(13,132)	-1.59%	18,322	2.28%
Steeplechase/Harness	236,231	215,713	359,152	20,518	9.51%	(143,439)	-39.94%
OTW (See Note 2)	7,871,232	8,152,471	7,767,171	(281,239)	-3.45%	385,300	4.96%
NET WAGERED	\$20,623,773	\$21,750,994	\$21,378,873	(1,127,221)	-5.18%	\$372,122	1.74%



OKLAHOMA HORSE RACING COMMISSION STATISTICAL REPORT OF OPERATIONS REMINGTON PARK - THOROUGHBRED RACE MEETING PRIOR YEAR COMPARISON - NUMBER OF RACES BY BREED AUGUST 21, 2008 THROUGH DECEMBER 14, 2008

	2008	2007	2006	2007 to 2008 Increase (Decrease)	% Change	2006 to 2007 increase (Decrease)	% Change
Thoroughbred	12,910	14,096	14,687	(1,186)	-8.41%	(591)	-4.02%
Quarter Horse	828	976	921	(148)	-15.16%	55	5.97%
Paint/Appaloosa	0	0	0	0	0.00%	0	0.00%
Mixed	3,254	3,157	3,274	97	3.07%	(117)	-3.57%
Steeplechase/Harness	2,285	3,372	4,630	(1,087)	-32.24%	(1,258)	-27.17%
OTW (See Note 2)	0	0	0	0	0.00%	0	0.00%
NET WAGERED	19,277	21,601	23,512	(2,324)	-10.76%	(1,911)	-8.13%



OKLAHOMA HORSE RACING COMMISSION STATISTICAL REPORT OF OPERATIONS REMINGTON PARK - THOROUGHBRED RACE MEETING PRIOR YEAR COMPARISON - STATISTICAL INFORMATION AUGUST 21, 2008 THROUGH DECEMBER 14, 2008

				2007 to 2008		2006 to 2007	
	2008	2007	2006	Increase	%	increase	%
				(Decrease)	Change	(Decrease)	Change
Net Wagered	\$20,623,773.40	\$21,750,994.40	\$21,378,872.50	(\$1,127,221.00)	-5.18%	\$372,121.90	1.74%
Attendance	594,672	558,096	449,170	36,576	6.55%	108,926	24.25%
Average Daily Attendance	5,126	4,537	3,839	589	12.98%	698	18.19%
Number of Race Days	116	123	117	(7)	-5.69%	6	5.13%
Number of Live Days	67	69	68	(2)	-2.90%	1	1.47%
Average Daily Handle	\$177,791.15	\$176,837.35	\$182,725.41	\$953.80	0.54%	(\$5,888.05)	-3.22%
Average Daily Wagered Per Capita	\$34.68	\$38.97	\$47.60	(\$4.29)	-11.01%	(\$8.62)	-18.12%
LIVE RACES Average Wagered Per Race: Thoroughbred Quarter Horse Paint/Appaloosa Mixed Steeplechase/Harness OTW	\$8,017.12 0.00 0.00 0.00 0.00 \$1,176.35	\$8,556.31 0.00 0.00 0.00 0.00 \$1,002.01	\$8,778.76 0.00 0.00 0.00 0.00 \$1,353.36	(\$539.18) 0.00 0.00 0.00 0.00 \$174.35	-6.30% 0.00% 0.00% 0.00% 17.40%	(\$222.45) 0.00 0.00 0.00 0.00 (\$351.35)	-2.53% 0.00% 0.00% 0.00% -25.96%
Average Races Per Day Thoroughbred Quarter Horse Paint/Appaloosa Mixed Steeplechase/Harness OTW	9.21 0.00 0.00 0.00 0.00 9.21	9.16 0.00 0.00 0.00 0.00 9.16	8.94 0.00 0.00 0.00 0.00 8.94	0.05 0.00 0.00 0.00 0.00 0.05	0.54% 0.00% 0.00% 0.00% 0.00% 0.54%	0.22 0.00 0.00 0.00 0.00 0.22	2.44% 0.00% 0.00% 0.00% 2.44%
SIMULCAST RACES Average Wagered Per Race: Thoroughbred Quarter Horse Paint/Appaloosa Mixed Steeplechase/Harness OTW	\$524.83 371.42 0.00 249.06 103.38 \$382.93	\$493.59 518.41 0.00 260.87 63.97 \$358.59	\$458.93 704.21 0.00 245.95 77.57 \$303.19	\$31.24 (147.00) 0.00 (11.81) 39.41 \$24.34	6.33% -28.35% 0.00% -4.53% 61.61% 6.79%	\$34.66 (185.80) 0.00 14.92 (13.60) \$55.39	7.55% -26.38% 0.00% 6.07% -17.53% 18.27%
Average Races Per Day Thoroughbred Quarter Horse Paint/Appaloosa Mixed Steeplechase/Harness OTW	105.97 7.14 0.00 28.05 19.70 160.86	109.46 7.93 0.00 25.67 27.41 170.48	120.33 7.87 0.00 27.98 39.57 195.76	(3.49) (0.80) 0.00 2.39 (7.72) (9.62)	-3.19% -10.04% 0.00% 9.29% -28.15% -5.64%	(10.87) 0.06 0.00 (2.32) (12.16) (25.28)	-9.03% 0.80% 0.00% -8.28% -30.72% -12.91%
Federal Income Tax Withheld		\$35,409.00	\$195,293.80	\$39,197.00	110.70%	(\$159,884.80)	-81.87%
State Income Tax Withheld	\$19,328.00	\$7,991.00	\$11,692.50	\$11,337.00	141.87%	(\$3,701.50)	-31.66%

ENDNOTES

NOTE 1

Handle for guest facilities are not considered a part of the total net wagered. Intrastate guest commissions are also reported as a Host payment from another in-state racing facility.

Note **2**

Wagers and number of races placed at OTW sites are not available by breed at this time.

NOTE 3

2008 unclaimed tickets will be reported in the year-end report for all tracks.

NOTE 4

City and County tax amounts represent both live and simulcast races.

NOTE 5

Race day number totals, net wagered and attendance is a compilation of on-track and OTW amounts. Therefore, care must be taken when interpreting and analyzing averages.

APPALOOSA HORSE RACING The form of horse racing in which each participating horse is an Appaloosa registered with the Appaloosa Horse Club or any successor organization and mounted by a Jockey.

ARABIAN HORSE RACING The form of horse racing in which each participating horse is an Arabian registered with the Arabian Horse Club Registry of America and approved by the Arabian Horse Racing Association of America or any successor organization, mounted by a Jockey, and engaged in races on the flat over a distance of not less then one-quarter (1/4) mile or more than four (4) miles.

ATTENDANCE Attendance at licensed Oklahoma wagering sites as reported by individual associations or fairs.

BREEDING DEVELOPMENT FUND SPECIAL ACCOUNT (B.D.F.S.A.) All monies received by the Commission for deposit in the fund as revenue received from commissions on exotic wagering as determined by Oklahoma Statutes.

BREAKAGE The odd cents by which the amount payable on each dollar wagered exceeds a multiple of ten cents.

COMMISSIONS Takeout or monies withheld from pari-mutuel wagering as prescribed by Oklahoma Statutes.

EXOTIC POOLS Means the total wagers under the pari-mutuel system on the finishing position of two or more horses on one race or on the finishing position on one or more horses for two or more races.

GUEST FACILITY An association authorized by the Commission to offer, sell, cash, redeem, or exchange pari-mutuel tickets on races being run at a host association.

HOST TRACK An association conducting a licensed pari-mutuel meeting from which authorized contests or entire performances are simulcast.

INTERSTATE Refers to between states, i.e. Wagering conducted by a betting system outside the State of Oklahoma on the results of one or more races running at an Oklahoma host association.

INTRASTATE Refers to within the State, i.e. the exchange of live racing programs between any Oklahoma racing associations for the purpose of wagering.

LICENSEE A pari-mutuel organization granted a license by the Oklahoma Horse Racing Commission to conduct pari-mutuel racing.

LOCAL TAX (CITY/COUNTY) Additional takeout designated for distribution to local municipalities. Local municipalities receive a distribution of total monies wagered at an off-track wagering facility as designated by law.

NET PAID TO PUBLIC Winnings from pari-mutuel wagers returned to the public.

NET WAGERED The Net Wagered column includes all common pool wagering accepted by Oklahoma organizational licenses on live and simulcast races.

OFF-TRACK WAGERING (OTW) Any organization licensee shall file with the Oklahoma Horse Racing Commission its plan to conduct pari-mutuel wagering at a facility or facilities located outside the organization licensee's racing enclosure.

OKLAHOMA BRED PROGRAM An accredited Oklahoma-Bred horse shall mean an Arabian, Appaloosa, Quarter, Paint, Pinto, Thoroughbred, and any other breed not otherwise specified in the Act, and which meets certain requirements.

ON-TRACK Refers to activity at the host track facility.

PAINT HORSE RACING The form of horse racing in which each participating horse is a Paint horse registered with the American Paint Horse Association or any successor organization and mounted by a Jockey.

PARI-MUTUEL A form of wagering on the outcome of horse races whereby wagers are placed into wagering pools; win, place, show, or other pools designating the finishing position of two or more horses in a race or races. When the outcome of the race or races has been declared official, wagers comprising each pool are distributed as winnings less the amounts retained as takeout: licensee, purses, host, etc.

PARI-MUTUEL SYSTEM OF WAGERING A form of wagering on the outcome of horse races in which those who wager purchase tickets of various denominations on a horse or horses.

PARI-MUTUEL TAX Tax portion of monies wagered retained by the State of Oklahoma from parimutuel wagering.

PER CAPITA Per capita, total wagers divided by total attendance.

PINTO HORSE RACING The form of horse racing in which each participating horse is a Pinto horse registered with the Pinto Horse Association of American, Inc., or any successor organization and mounted by a Jockey.

PURSES Portion of the takeout retained by horsemen from pari-mutuel wagering as determined by Oklahoma Statutes.

QUARTER HORSE RACING The form of horse racing in which each participating horse is a Quarter Horse registered with the American Quarter Horse Association or any successor organization, mounted by a Jockey, and engaged in a race on the flat.

RACE DAY A day during which horse races are conducted.

RACE MEETING The entire period of time not to exceed twenty (20) calendar days separating any race days for which an organization license has been granted to a person by the Commission to hold horse racing where a pari-mutuel system of wagering is conducted.

SIMULCAST Means audio-visual transmission of a race meeting to off-track betting systems for the purpose of accepting wagers on the results of horse racing events. May include the transmission of pari-mutuel wagering odds, amounts wagered and the payoffs of such events, and other horse racing programming relating to the racehorses or participants.

SIMULCAST DAYS Days when the organization licensee is not conducting live racing, the licensee may accept wagers on the results of not more than six out-of-state full racing programs.

STATE AUDITOR FEE The State Auditor and Inspector receives one-tenth of one percent (1/10th of 1%) of total monies wagered at the racing enclosure on out-of-state simulcast races as well as OTW facilities on all races.

THOROUGHBRED HORSE RACING The form of horse racing in which each participating horse is a Thoroughbred horse registered with The Jockey Club or any successor organization, mounted by a Jockey, and engaged in races on the flat.

UNCLAIMED TICKETS Tickets must be cashed within sixty (60) days after their purchase. Any unclaimed proceeds will be deposited into the Oklahoma Breeding Development Fund Special Account on a calendar quarterly basis.

WIN, PLACE, SHOW (WPS) The total wagers under the pari-mutuel system on any horse in a particular race to finish first, second, or third.



OFFICE OF THE STATE AUDITOR AND INSPECTOR 2300 N. LINCOLN BOULEVARD, ROOM 100 OKLAHOMA CITY, OK 73105-4896

WWW.SAI.OK.GOV